





Gas assisted, security focused double tier bike parking.









Staggered.



Material

Hot dipped galvanised

Handle standard powder coat colour satin black (custom colours available, minimum order 20)

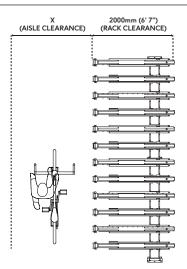
Specification

(X) Aisle	
AUS Standard (2890.3)	2000mm (6'7")
(Y) Centre Spacing	
AUS Standard (2890.3)	400mm (1' 3 ¾")
Manufacturer Minimum Requirement	400mm (1' 3 ¾")
San Francisco (CA) Standard	430mm (1'5")
(7) C-: :	

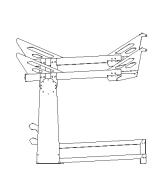
(Z) Ceiling Height Minimum

AUS Standard (2890.3)	2700mm (8'10")
Manufacturer	2700mm (8'10")
Minimum Requirement	

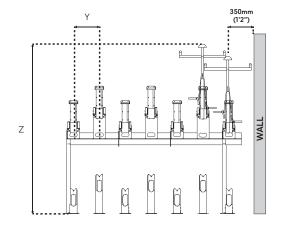
TOP VIEW



SIDE VIEW



FRONT VIEW



Five At Heart

Double Sided.



Material

The 2 Step

Hot dipped galvanised

Handle standard powder coat colour satin black (custom colours available, minimum order 20)

TOP VIEW

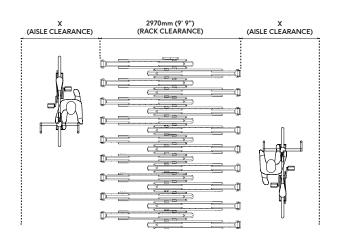
SIDE VIEW FRONT VIEW

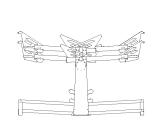
Specification

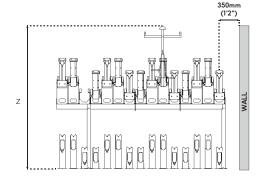
(X) Aisle		
AUS Standard (2890.3)	2000mm (6'7")	
(Y) Centre Spacing		
AUS Standard (2890.3)	400mm (1' 3 ¾")	
Manufacturer Minimum Requirement	400mm (1' 3 ¾")	
San Francisco (CA) Standard	430mm (1'5")	
(Z) Ceiling Height Minimum		

(Z)	Ceiling	Height	Minimum	

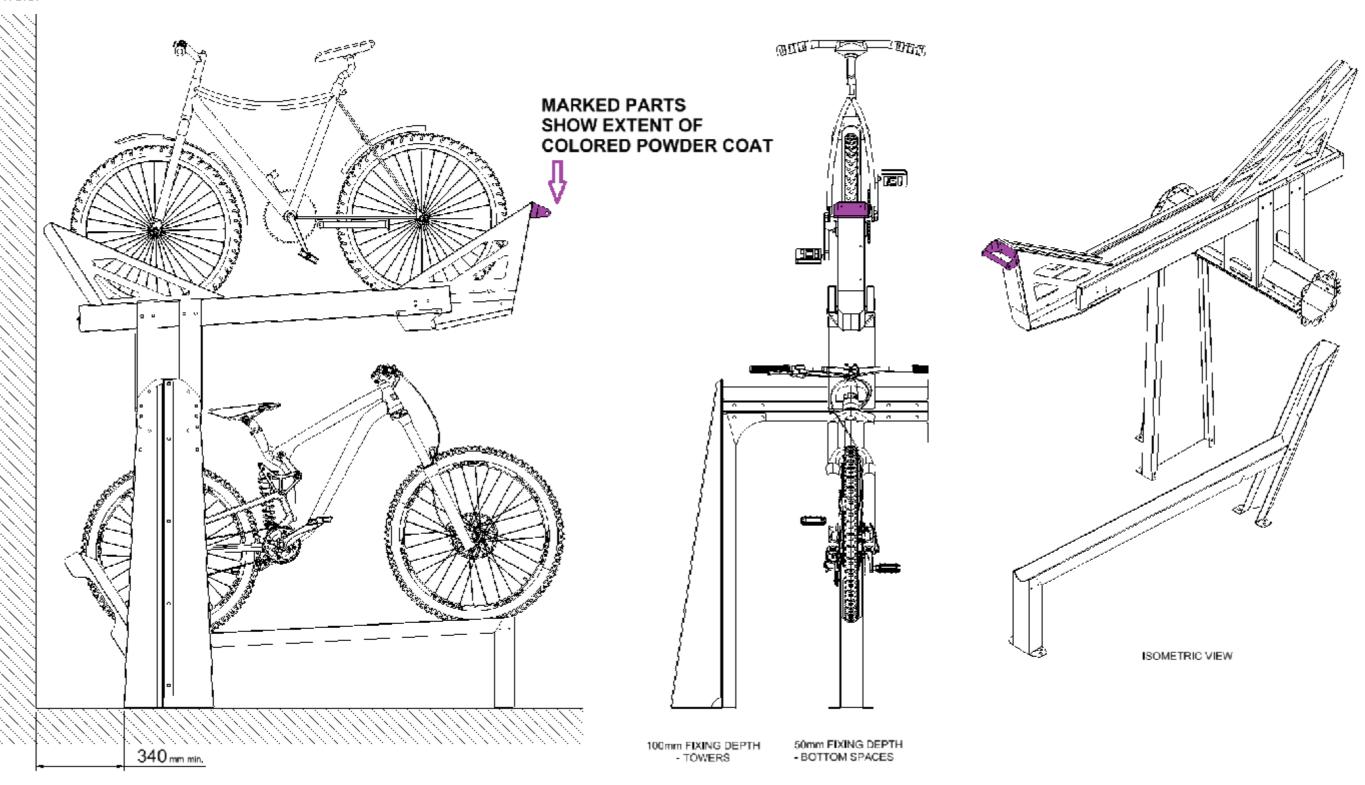
AUS Standard (2890.3)	2700mm (8'10")
Manufacturer Minimum Requirement	2700mm (8'10")







2 Step 1.0 ALL CONTENT REMAINS PROPERTY OF FIVE AT HEART PTY. LTD.



ltem	Item Description
Powder Coat Colour	Black
Floor Substrate	
Rack Substrate	Galvanised Steel

Project:



2 Step Warranty and Technical Data

Warranty Information

Five At Heart products come with a standard 2 year warranty, effective from the handover date.

For the warranty period, we warrant that the equipment (and any materials) we supply will comply with the relevant standards at the date of installation.

This warranty is limited and may be excluded in part or in full in light of user damage or failure to install to Five At Heart specification.

We recommend a monthly visual inspection for signs of damage or need for cleaning.

Contact Five At Heart in the event of product damage.

Fixing options/and detail

Fig 1 M10/50mm (1 15/16") galvanised sleeve anchor

Substrate Requirements

- Concrete -100mm (3 15/16") thick and in good condition

Maintenance Requirements

If any moving parts appear to be malfunctioning, discontinue use and contact Five At Heart.

Cleaning

Step

2

Cleaning should start at the time the products are installed, ensuring that construction materials such as concrete, plaster and paint splashes are removed before they have a chance to dry. Failure to remove these materials will require aggressive cleaning in the future, that may be harmful to the products.

Wipe with a damp cloth for surface cleaning. Regular cleaning may be done with a solution of warm water and a non-abrasive, pH neutral detergent solution. Surfaces should be thoroughly rinsed after cleaning to remove all residues.

WARNING: DO NOT UNDER ANY CIRCUMSTANCES USE STRONG SOLVENTS SUCH AS THINNERS OR SOLUTIONS CONTAINING CHLORINATED HYDROCARBONS, ESTERS OR KETONES. ABRASIVE CLEANERS OR CUTTING COMPOUNDS SHOULD NOT BE USED.

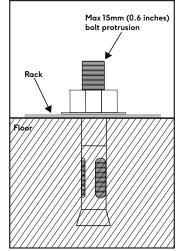


Fig 1 M10/50mm (3/8" x 3") galvanised sleeve anchor



Creating spaces for however you Roll...

fiveatheart.com

Australia North America Europe 1300 769 332 or au_info@fiveatheart.com 1888 218 3433 or na_info@fiveatheart.com (+44) 20313 71966 or eu_info@fiveatheart.com

