





Make your space look the part. The off the shelf fridge cupboard.





The Coolio.



Material

Laminated MDF door (AUS: E0 MR) (with extensive colour range)

White particleboard carcass (AUS: E1 MR)

Moisture resistant base with black finish

Can be fitted with select door handles to suit

Specifications

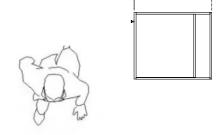
(Z) Bulk head or 30 degree slope top (Optional)

(Y) Streamline vent

Bosch Serie | 6 built-in 273L fridge-freezer KIN86AD30A

TOP VIEW



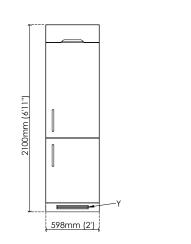


SIDE VIEW





FRONT VIEW



Five

At Heart

Coolio Warranty and Technical Data

Warranty Information

Five At Heart products come with a standard 7 year warranty, effective from the handover date.

For the Warranty period, we warrant that the equipment (and any materials) we supply will comply with the relevant standards at the date of installation.

Electrical services are NOT supplied/installed by Five at Heart

This warranty is limited and may be excluded in part or in full in light of user damage or failure to install to Five At Heart specification.

We recommend a monthly visual inspection for signs of damage or need for cleaning.

Contact Five At Heart in the event of product damage.

Disclaimer

The Coolio

Images may differ from actual product and specifications may change without prior notice.

AUS, UK, CAN: manufactured to metric dimensions.

USA: manufactured to imperial dimensions.

Power Requirements

Unit requires connecting to standard AC power supply for Bosch Serie | 6 built-in 273L fridge-freezer, KIN86AD30A to function. An electrician will need to wire onsite (done by others).

Installation Requirements

The Coolio requires ventilation front of base and top of unit (Fig 1).

Lockers/auxiliary units require a minimum of 16mm (5/8") at the end of each nib wall for filler panels and 50mm (2") for corner fillers.

Maintenance Requirements

If any moving parts appear to be malfunctioning, discontinue use and contact Five At Heart.

Cleaning

For general care and maintenance, simply wipe away most spills or marks with a damp cloth, or wipe clean with a non abrasive household cleaner.

Do not submerge product at any point.

Avoid scourers and abrasives, as they will damage the surface.

Do not use waxes or polishing products as they dull the natural shine.

Appliances

Refer to Original Equipment Manufacturer (OEM) for warranty and technical data.

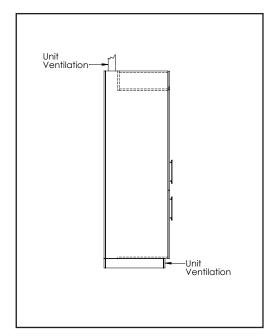


Fig 1 The Coolio requires ventilation front of base and top of unit.



Creating spaces for however you Roll...

fiveatheart.com

Australia North America Europe (+61) 1300 769 332 or au_info@fiveatheart.com (+1) 888 218 3433 or na_info@fiveatheart.com +44 (0)20 3137 1966 or eu_info@fiveatheart.com

